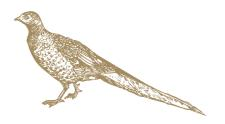
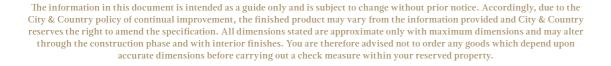


The Mansion at Sundridge Park, Bromley, London BR1 3FZ 020 3369 2222 ~ www.cityandcountry.co.uk





PLOT NO.14 THE MANSION



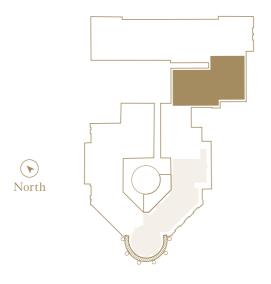


THE WILSON

TWO BEDROOM, SECOND FLOOR, SINGLE STOREY APARTMENT

This apartment is a light and bright two bedroom property, featuring a beautiful dual-aspect terrace that benefits from gorgeous views of the gardens, woodland and golf course beyond from the raised decking area. The spacious master bedroom features a luxurious en suite and access to the private terrace. The handmade kitchen with open plan dining and living room also benefits from full height glazed sliding doors to the terrace.

SECOND FLOOR LOCATOR

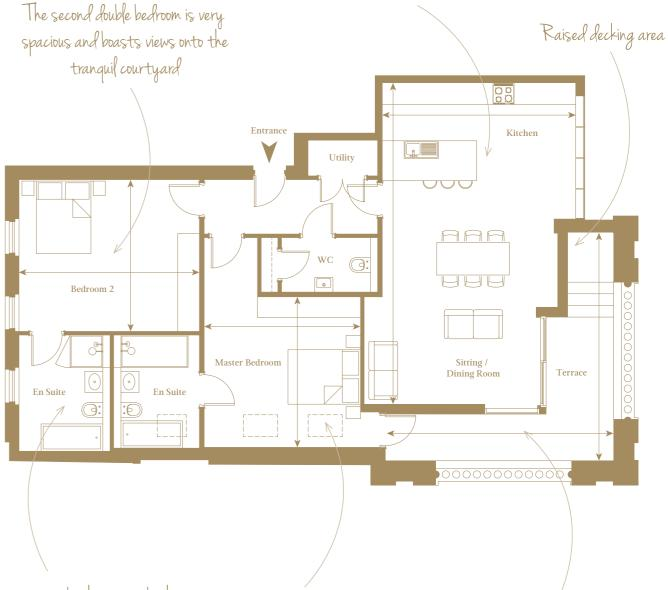


DIMENSIONS

Total NSA 1,320 sq ft / 123 sq m

Second Floor	Kitchen / Sitting / Dining Room	8.8m x 5.3m	29'1" x 17'6"
	Master Bedroom	4.3m x 4.1m	14'2" x 13'7"
	Bedroom 2	4.9m x 4.1m	16'4" x 13'9"
	Terrace	6.3m x 6.3m	20'8" x 20'8"

Beautiful handmade and painted Ladbury kitchen with stone worktops, Siemens appliances and informal breakfast bar to the kitchen island



Luxurious en suite bathrooms to both bedrooms with separate showers and baths, featuring quality fittings from Villeroy & Bosch and Hansgrohe

Master bedroom features direct access to the private terrace

A stunning dual-aspect terrace framed by the building's original baluster and views of the restored gardens, woodland and golf course beyond